

# "What does your front door say about you..?"





## **Contents**

- 05. Choosing Solidor
- U6. Security
- 08. The Contemporary Range
- 18. Colour Options (Tranditional & Italia
- 11. The Italia Collection
- 21. Italia Collection Accessories
- 30. The Traditional Collection
- 42. Solidor French Doors
- 44. Solidor Stable Doors
- 46. Side Panels
- 48. Furniture & Accessories
- 53. Glazing Options
- 54. Jo Downs Range
- 56. Art Deco Range
- 58. Decorative Glass
- 60. Traditional Range Glass Matrix
- 62. Italia Collection Glass Matrix

PLEASE NOTE THE IMAGES SHOWN WITHIN THIS BROCHURE ARE FOR ILLUSTRATION PURPOSES ONLY

## Introduction

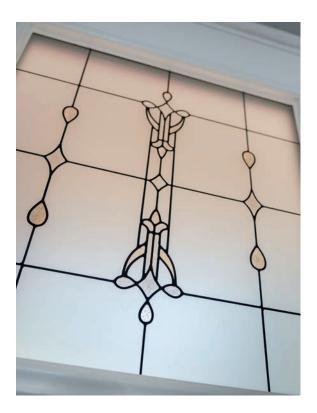
The Solidor Collection is an outstanding range of industry leading, solid timber core composite doors. Each Solidor exceeds building regulation requirements and combines traditional and contemporary styling with a full range of Secured by Design locking which provides a stunning, high quality and secure entrance to any home.

With a thickness of 48mm, a Solidor door is nearly 10% thicker than most alternatives. Each unique solid timber core is completely encapsulated within a highly durable plastic edge banding and two thermo plastic door skins. This means that your customer will never have to worry about painting or varnishing their Solidor.

These doors are exclusively available in the widest range of styles and frame colour options, [23 colours available, please see page 8] with the option of a mobility threshold, making it the perfect solution for easy wheel or push chair access. We offer a comprehensive range of matching coloured frames, that are available with either glass, composite side panel or quarter panel to compliment the look of any property.

Solidor composite doors are manufactured to the highest standards. We hold BSI Kite mark accreditation BSI ISO 9001 for quality management, BSI EN1279 for insulating glass units.

We are also PAS24:2016 certified, hold CE Marking and Secured by design licences, and are members of the prestigious GGF and Association of Composite Door Manufacturers.



# Choosing Solidor

### We understand that knowing your home and family are protected is a major factor when choosing a new door.

You can rest assured that with our door construction, coupled with our unique, reinforced door frame and Secured by Design locking systems, your home will be as safe as can be when you choose Solidor.

# A typical foam filled door construction

# Solidor's unique solid timber construction

**40mm Foam Filled Centre** performs thermally, but because this is a foam fill it is neither solid, nor secure.

#### Visible Edge Banding

as a result you will often see a different coloured line running the length of the door.

#### Gel Coated GRP Outer Skin

may offer protection but can be easily cut through. Also, because every door is a white blank that is surface painted they show scratches very easily.

#### 3 Chamber Profile

which use valuable steel or aluminium reinforcements. Also, you should check if they are lead free. **44mm Solid Timber Core** that is thermally efficient and extremely secure.

#### **Hidden Edge Banding**

so the front of your door remains a solid, glorious slab of colour.

#### 'Through' Colour ABS Skins

made from the same durable plastic as Lego©. Also, because the entire skin is made of a solid colour, any scratches are practically hidden.

#### Lead Free, 5 Chamber Profile

which uses 100% recycled reinforcing. Generally, the more chambers that a profile uses, the stronger and more thermally efficient they are.

#### **Wood Grain Effect Skin**

that gives all of the aesthetics of timber, but without the time consuming maintenance.

To see our security test video visit www.solidor.co.uk/tv













# Security







# The **most secure** composite door on the market

# **Lock options**

#### The Largest Deadbolt in the UK!

On lever handle doors we fit our Avantis Secured by Design lock. This has the industry's largest 25.4mm deadbolt for added security.

It also has built in compression and dampeners to give the smoothest operation on the market.

#### Automatic AV2 Mech Lock

The automatic AV2 mechanical lock operates as a slam secure lock as soon as the door is closed.

AV2 B allows home owners to unlock the door from a distance using a remote control device. (Only available with a lever/lever handle)

#### **Automatic AV3 Mech Lock**

The new autoLock AV3 automatic multi-point locking system has a magnetic trigger in the frame. Two self-locking sturdy hooks provide security and two sealing elements ensure correct closure.

A daytime release function is integrated as standard with easy one-handed operation or motorised release.

### **Lock Positioning**



#### Standard Slam Shut Auto

The Slam Shut lock is an automatic multi-point locking system. It features two

self-locking hooks to provide additional security and two sealing elements ensure correct closure.



#### Heritage Slam Shut Lock

The aesthetics of a traditional rim latch, but incorporates the latest high security slam shut technology.

The lock automatically engages as the door closes.



#### Key Operated Multi-Point

Customers who do not want handles can upgrade to our key operated multi-point lock.

### **Supreme Security Accreditations**















Solidor 551



# £5000 Home Owner GUARANTEE

A Solidor fitted with a **3 Star Security**Ultion cylinder and **2 Star Security**LockLock handle qualifies for our **£5,000 Homeowner Guarantee**.



# Offering you *real* peace of mind

ALSO, EVERY SOLIDOR IS FITTED WITH ULTION AS STANDARD THAT MEANS IF AN INTRUDER BREAKS INTO YOUR HOME AS A RESULT OF SNAPPING ULTION, ULTION WILL PAY YOU £1000







#### THE

# Contemporary

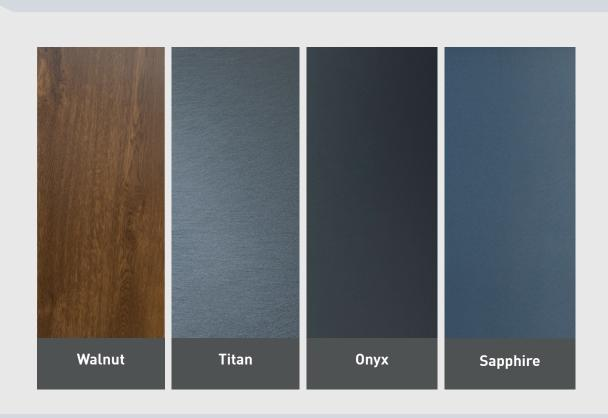
RANGE

The Contemporary Range from Solidor is a new and exclusive collection of ultra sleek composite doors. Unique designs, clean lines, and a metallic aesthetic to add a feel of real luxury to your home.




## Colour Options

Four different colour options with matching outer frames, all of which are exclusive to Solidor.














**Infinity** Sapphire



**Infinity** Onyx
















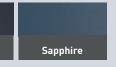
Titan



**Avalon** Sapphire











**Serenity** Walnut



**Serenity** Sapphire



**Serenity** Onyx

























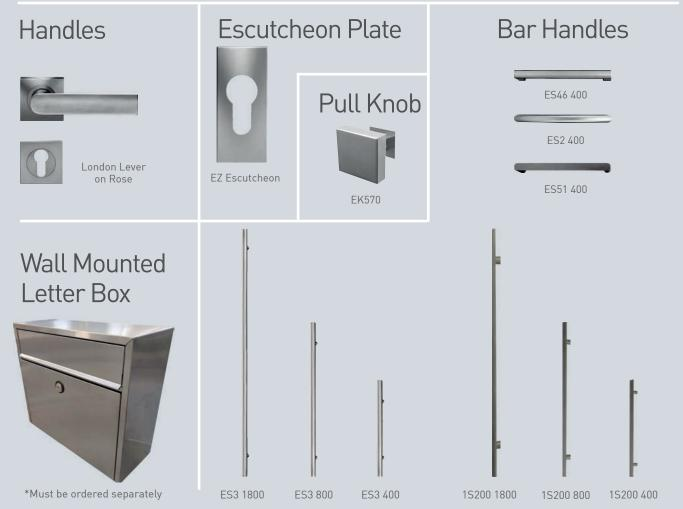




## Contemporary Accessories

An exclusive range of stainless steel furniture that will look amazing on your choice of door.








# A Colourful Entrance

We offer the largest range of colours from stock in the UK.

Choose from 23 colours inside and/or outside for the door with 18 frame colour options.

























\* Available as a door and/or a frame option


18 solidor.co.uk

\*Due to the limitations of the lithographic printing process, colour samples may not be an exact match to actual doors.
























#### RAL Colour Match for Solidor Door Skins

White Skins - RAL 9016 Black - RAL 9005 Anthracite Grey - RAL 7016 **Cream** - RAL 9001


Rosewood - Foiled Material Cobalt Blue - Pantone 7683 Blue Skins - RAL 5011 French Grey - RAL 7001 Rich Aubergine - RAL 4007 Foiled White - RAL 9010 Twilight Grey - Pantone 7544

Green Skins - RAL 6009 Painswick - RAL 7038 Irish Oak - Foiled Material Golden Oak - Foiled Material Lavender - Pantone 5285 Chartwell Green RAL 6021 (not a perfect match)

Red Skins - RAL 3011 Schwarzbraun - RAL 802 Walnut - Foiled Material Peacock Blue - BS381C103 Golden Sand - RAL 1002

**Duck Egg Blue** British standard range 4800/5252 REF 20-C-33

Please note that all RAL colours are LAB matched and a slight difference in colour can occur. If you are matching paint to one of our doors it is advised that you ask for a colour swatch.





Trieste

Trieste in Peacock Blue with lever / lever and key only security locking option



All Italia doors are available with or without grooves





Colour - Anthracite Grey Glass - Park Lane



Colour - Green Glass -Dorchester

Red	Green	Blue	Black	White	Duck Egg Blue	Walnut	Irish Oak	Rich Aubergine	Chartwell Green	Cobalt Blue	Twilight Grey
French Grey	Foiled White	Anthracite Grey	Golden Oak	Schwarzbraun	Rosewood	Cream	Peacock Blue	Golden Sand	Painswick	Lavender	

Milano in Anthracite Grey with ES3 1800 door handle and key only security locking option







See the full range of glass options from page 43

#### Rimini

Rimini in Irish Oak, with ES3 1800 door handle, Satin glass and key only security locking option All Italia doors are available with or without grooves



### Messina Brescia



Colour - Rosewood Handle - ES3 400mm



Colour -French Grey Handle - ES3 1800mm

## Ancona



Colour - Cream Handle - EK53 Glass - CFT 18.1

### Ancona Solid



Colour - Golden Oak Handle - ES3 1800mm

See the full range of glass options from page 43

#### Parma

Parma in Schwarzbraun, with ES3 1800 door handle, Potomac glass and key only security locking option



## Sorrento Biella



Colour - Cream Handle - ES3 400mm



Colour -Foiled White Handle - Lever/Lever

Garda

## Venice



Colour - Peacock Blue Handle - ES3 1800mm



Colour -Painswick Handle - ES24

Red Green Blue Black White Duck Egg Blue Watnut Irish Oak Rich Aubergine Chartwell Green Cobalt Blue Twillight Grey

French Grey Foiled White Anthracite Grey Golden Oak Schwarzbraun Rosewood Cream Pascock Blue Golden Sand Painswick Lavender

#### Amalfi

Amalfi in Golden Sand with Matrix glass and ES21 door handle



## Modena Genoa



Colour - Anthracite Grey Handle - ES24



Colour - Golden Oak Handle - ES3 400mm

Pisa

## Siena



Colour - Walnut Handle - ES23 Glass - Abstract



Colour - Chartwell Green Handle - ES23 Glass - Abstract

Red Green Blue Black White Duck Egg Blue Walnut Irish Oak Rich Aubergine Chartwell Green Cobalt Blue Twilight Grey
French Grey Foiled White Anthracite Grey Golden Oak Schwarzbraun Rosewood Cream Peacock Blue Golden Sand Painswick Lavender

## Bologna

Bologna in Painswick with Bullseye glass, ES 24 door handle and key only security locking option



### Roma Monza



Colour - Golden Sand Handle - ES21



Colour - Painswick Handle - ES21

# Verona Naples



Handle - ES3 1800mm



Colour - Schwarzbraun Handle - Lever/Lever

See the full range of glass options from page 43



All Italia doors are available with or without grooves



## Turin Monza



Colour -Chartwell Green Handle - Lever/Lever




Colour - Painswick Handle - ES21





#### Italia Accessories

Designer handle range for our key only operated and slam shut auto locks




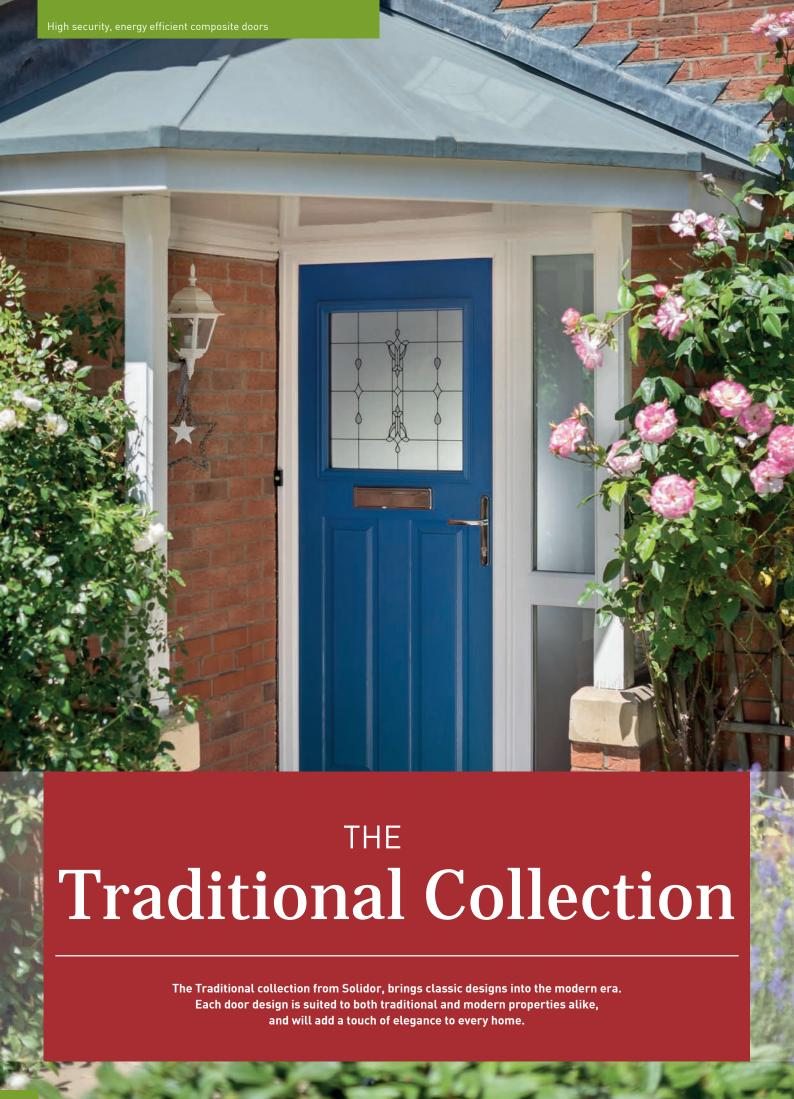
This information is intended for illustration purposes only and may be subject to change for reasons beyond our control. As a consequence this brochure should be used for guidance only.

#### Pilkington Texture Glass Warwick™

This design is unique amongst our patterns because it is produced using a different manufacturing method. Pilkington Texture Glass Warwick™ is a random pattern that is added along the central portion of the pane and this has implications when cutting the glass down into finished sizes. It is possible, if a pane is small enough, it could be cut with no evidence of the pattern at all.

None of the Pilkington patterns are designed to have an orientation (an up side) but care needs to be taken with adjacent panes that the pattern direction is maintained. There is a linear nature to Pilkington Texture Glass Warwick<sup>TM</sup> and so householders should be aware that there could be aesthetic implications when choosing this design. Also, for the glass supplier the result may be that this pattern is less accommodating when cutting and may result in a greater proportion of selvedge from the original glass plate.







# Stirling







Colour - Twilight Grey Glass - Caledonian Rose Handle - Lever/Lever



Colour - Blue Glass - Oceanic Handle - Lever/Lever

Red	Green	Blue	Black	White	Duck Egg Blue	Walnut	Irish Oak	Rich Aubergine	Chartwell Green	Cobalt Blue	Twilight Grey
French Grey	Foiled White	Anthracite Grey	Golden Oak	Schwarzbraun	Rosewood	Cream	Peacock Blue	Golden Sand	Painswick	Lavender	

## London



Colour - French Grey Glass - Park Lane



Colour - Peacock Blue Glass - Caledonian Rose



Colour - Golden Oak Glass - Dorchester

# Berkeley



Colour - Red Glass - Matrix



Colour - Golden Oak Glass - Caledonian Rose



Colour - Duck Egg Blue Glass - Dorchester

See the full range of glass options from page 43

# Edinburgh



Colour - Golden Sand Glass - Park Lane



Colour - Peacock Blue Glass - Satin



Colour - Cream

## Alnwick



Colour - Anthracite Grey Glass - Satin



Colour - Chartwell Green Glass - Modena



Colour - Schwarzbraun Glass - Park Lane



# Conway



Colour - Foiled White Glass - Caledonian Rose



Colour - Cobalt Blue Glass - Elegance



Colour - Rosewood

## Nottingham



Colour - Red Glass - Quad Black



Colour - French Grey Glass - Brilliante



Colour - Schwarzbraun Glass - CTB19.2

## Harlech



Colour - Black Glass - Black Diamond



Colour - Peacock Blue Glass - Jewel



Colour - Walnut Glass - CTB 17.2

## **Tenby**



Colour - Painswick Glass - Quad Grey



Colour - Rich Aubergine Glass - Reflections



Colour - Duck Egg Blue Glass - Caledonian Rose

See the full range of glass options from page 43

## Ludlow









Colour - Peacock Blue Glass - Dorchester

See the full range of glass options from page 43









Colour - Anthracite Grey Glass - Brilliante



Colour - French Grey Glass - Paramount

Red	Green	Blue	Black	White	Duck Egg Blue	Walnut	Irish Oak	Rich Aubergine	Chartwell Green	Cobalt Blue	Twilight Grey
French Grey	Foiled White	Anthracite Grey	Golden Oak	Schwarzbraun	Rosewood	Cream	Peacock Blue	Golden Sand	Painswick	Lavender	

## Beeston



Colour - Duck Egg Blue Glass - Satin



Colour - Rosewood Glass - Integrated Blind



Colour - Black Glass - Elegance

## Stafford



Colour - French Grey Glass - Royale



Colour - Foiled White Glass - Elegance



Colour - Rich Aubergine Glass - Clarity (Gold Only)

## Windsor



Colour - Golden Sand



Colour - Anthracite Grey

# Thornbury



Colour -Schwarzbraun



See the full range of glass options from page 43

## The Flint Range



Flint Solid Colour - Duck Egg Blue



Flint 1 Colour - Anthracite Grey Glass - Bullseye



Flint 2 Colour - Golden Sand Glass - CTB 18.1



Flint 3 Colour - Chartwell Green Glass - Trio Square Green



Flint 4 Colour - Golden Oak Glass - Park Lane



Flint 5 Colour - Painswick Glass - Modena

See the full range of glass options from page 43



Flint Beeston Colour - Red Glass - Brilliante




Flint Square Colour - Lavender Glass - Bullseye













Available as inward or outward opening doors. Because our French door range is so vast, please contact us for the minimum and maximum sizes before you order your set.

NOTE: Available with UPVC and aluminium threshold on inward opening sets, and UPVC only on outward opening sets.





Flush, integrated two way lever, which throws the shootbolts and removes the need for a lever handle and cylinder to give the option to use our Italia Collection handles on both leaves, alternatively, go for lever operated!

Standard option is both doors to be lever handle operated.









Half Moulded



Half Flat Grain



Quarter Moulded



Milano Side Panel



Milano



Brescia



Thornbury





Harlech



Nottingham Tenby

# Furniture & Accessories

A selection of beautiful accessories and high security locks to perfectly compliment your choice of door. Whether contemporary or traditional you will find an accessory to really make your door stand out.

#### **Door Knockers**

















### The Architectural Range



#### Letterplate (Opens inwards)





## The Classical Range









#### Handles

A large range of premium quality handles to complement our doors. Available with a choice of a standard lever or one of the three exclusive options across the whole range of finishes.











## Extra Security





#### Stable Door Latch



Suited where possible

#### Ironmongery

We have a range of stunning traditional knockers and handles that add a real touch of class.

#### Traditional Avon Slimline



#### Traditional Monkey Tail



#### Traditional Cottage



#### Traditional Pull Knob







#### Teardrop Knocker

Not available on Tenby 4, Conway 3, Ludlow, Edinburgh, Harlech or Nottingham





Not available on Tenby 4, Conway 3, Ludlow, Edinburgh, Harlech or Nottingham



#### Traditional Letterplate

Letterplate for illustrative purposes only





### Finger pulls Available with the heritage lock



# Finishing Options

#### **OUTER FRAME OPTIONS**

Which frame would you like? Choose from Kömmerling Chamfered C70 or Sculptured O70 outer frame.





#### **EDGE BANDING COLOURS**

White as standard, brown on Rosewood / Walnut and Schwarzbraun when coloured both sides, caramel on Golden Oak and Irish Oak when coloured both sides. For all other dual colour combination white edge band is use.





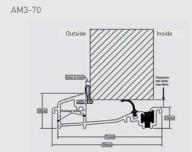


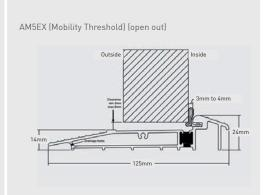


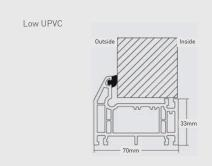
#### **Thresholds**

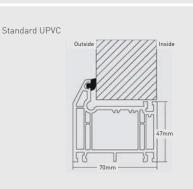
To allow for every circumstance we offer the largest range of door thresholds. The AM3 and AM5EX aluminium threshold are both Part 'M' compliant within the latest Building Regulations for easy access.

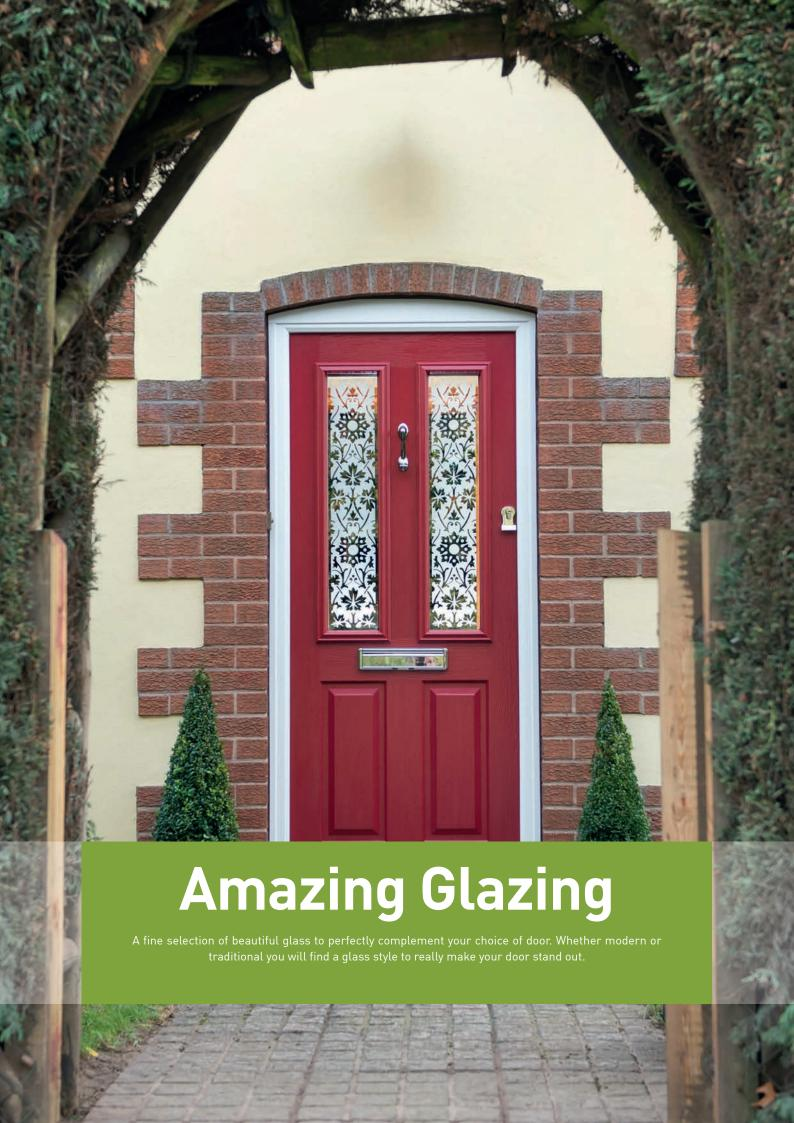














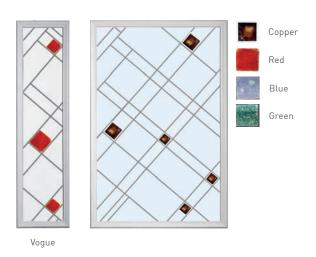


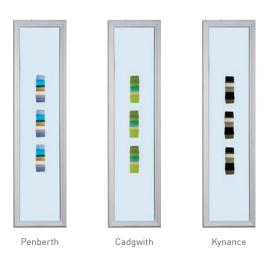


The stunning Cornish landscape that inspires Jo's work











Hand crafted, each piece of glass is unique, turning the door to your home into a stunning work of art.

0808 163 6232 55



# Artistic Glass



Inspired by classical artistic styles, such as art deco, minimalism, and the impressionist movement, The Modernist Range of glass is unique to Solidor.

However, style does not come at the expense of security and every one of our glass designs can be triple glazed and toughened. (Featured hinge is no longer available, please see page 40 for new hinge option)





























Fairmont Paramount Wiltern Gaumont Tate

0808 163 6232 57

# **Traditional Range**



Trio Square Black



Trio Square Blue



Trio Square Butterscotch



Trio Square Green



Trio Square Grey



Trio Square Red



**Trio Square** Sea Green



**Diamond** Black



Diamond



**Diamond** Butterscotch



Red



Black



Blue



**Quad** Grey



Quad



CSB 5.1FT



CGB-F



CTL 6.1



Open Blind



Closed Blind



CTB 12.3



CTB 18.1



Star Clear



Star Black

### Decorative Glass Backing glass not optional. Clear as standard







Modena



Park Lane Bespoke



Victorian



Zinc Art Star



Caledonian Rose Handed



Dorchester



Etched Squares



Linear



London Etch Border



Abstract



Brilliante



Clarity - GOLD



Elegance



Simplicity



Potomac



Prairie



Reflections



Royale



CFT 2.1



CTB 17.2



CTB 19.2



CTL 31.2B



Jewel

# **Traditional Range Matrix**

	Gaunont	Wish Stick	Vogue	Oceanic	Fairmont	Paramount	Wiltern	Tate	Victorian	CRL 2.1	CRL 2.3	CTB 18.1	Trio Square Sea Green/Green	CTB 17.2	London Etch	Clear/Black Star	Dorchester	Zinc Art Star	Trio Square ButterScotch	Caladonian Rose	Park Lane Bespoke	Modena	Potomac	Reflections	Trio Squ Red	Trio Squ Grey	Trio Squ Ble	Trio Squ Black	Simplicity	Royale
London																	~			V	~									
Alnwick																					~	~								
Edinburgh															~						~								V	
Berkeley																	V	V		V		V		~						
Conway 1										~							~	~		<b>V</b>			V	~	V	V	V	V	V	V
Conway 3																	~	~		<b>V</b>				~	V	V	~	<b>V</b>	~	~
Ludlow	~	~	~	V	V	V	V	V	V		V			V	V		~	~		V	V	~	V	~	V	V	V	V	V	
Nottingham	~	~	~	V	V	V	V	~						V				~		V	~		~	~	V	V	<b>&gt;</b>	V	~	
Harlech	V	~	~	V	V	V	V	V						V				~		V	V		V	~	V	V	~	V	V	
Tenby 2																	~	~		V		~		~					V	
Tenby 4																	~	~		V		~		~					V	
Beeston			~	V	V	V	~	V					V		~				V		~	~		~					~	
Flint 1													V		V	~			V											
Flint 2												~																		
Flint 3													V			~				V										
Flint 4		~	~	V	~	V	~	~	~												~		~	~	~	~	~	~	~	
Flint 5																					~	~	~	~						
Flint Squ													~		~	~				~										
Stafford													~					~	~		~	~		~					~	~
Stirling				V					~						~		~			~	~									

	Trio Squ Red	Trio Squ Grey	Trio Squ Ble	Trio Squ Black	Simplicity	Royale	Quad Red	Quad Grey	Quad Blue	Quad Black	Prairie	Jewel	Elegance	Diamond Red	Diamond Butterscotch	Diamond B&W	Diamond Black	CTB 19.1	CTL 31.2B	CSB 5.1 FT	CTB12.3 Clear	CTB 17.1	CTL 6.1	CTB12.3 BG	Clarity - Gold Only	CFT 2.1	Brilliante	Abstract	Bullseye
London																													
Alnwick																													
Edinburgh					V																								
Berkeley							V	V	V	~	V		V																
Conway 1	~	V	~	~	V	~					~		~							V			~		V			~	
Conway 3	~	V	~	~	~	~	V	~	~	~	~		~	~	~	~	~				~	~		~				~	
Ludlow	~	V	~	~	V		V	~	~	~	~	V	~	~	~	V	~	V	~			~			V		V	V	
Nottingham	~	~	~	~	V		V	V	~	~	~	V	V	~	~	V	~	V	~			~			V		V	V	
Harlech	~	~	~	~	V		V	V	~	~	~	V	V	~	~	V	~	V	~			~			V		V	~	
Tenby 2					~		~	V	~	~	~																		
Tenby 4					V		V	V	~	~																			
Beeston					<b>&gt;</b>							~	V	V	~		V										V	~	
Flint 1																													~
Flint 2																													
Flint 3																													~
Flint 4	~	<b>&gt;</b>	<b>&gt;</b>	~	~		~	V	~	~	~	~	~	~	~	~	~	V	~			~			~	~	~	~	
Flint 5																													
Flint Squ																													~
Stafford					~	~	~	~	~	~		~	~	~	~	~	~								~		~	~	
Stirling																													

# Italia Range Matrix

	Gaumont	Wish Stick	Vogue	Oceanic	Fairmont	Paramount	Wiltern	Tate	Victorian	CRL 2.1	CRL 2.3	CTB 18.1	Trio Square Sea Green	CTB 19.2	CTB 17.2	London Etch	Clear/Black Star	Dorchester	Zinc Art Star	Trio Square ButterScotch	Caladonian Rose	Park Lane	Modena	Potomac	Reflections	Trio Squ Red	Trio Squ Grey	Trio Squ Ble	Trio Squ Black	Simplicity
Amalfi																						V	V							
Brescia																														
Milano																								~						
Naples																														
Pisa																								~						
Roma																														
Sienna																								V						
Turin	~	~	~	~	~	~	~	~					V				V							V	V	~	V	~	V	~
Monza																						~	V	~	~					
Parma																								V						
Trieste					V											V		V			~	V								







Trio Square Blue



Trio Square Butterscotch



Trio Square Green



Trio Square Grey



Trio Square Red



**Trio Square** Sea Green





	Royale	Quad Red	Quad Grey	Quad Blue	Quad Black	Prairie	Jewel	Elegance	Diamond Red	Diamond Butterscotch	Diamond B&W	Diamond Black	CTB 19.1	CTL 31.2B	CSB 5.1 FT	CTB12.3 Clear	CTB 17.1	CTL 6.1	CTB12.3 BG	CTB12.1	Clarity – Gold Only	Brilliante	Abstract	Bullseye	Linear	CTF 2.2	Matrix
Amalfi																									~		~
Brescia																									~		V
Milano																							V				
Naples																								V			
Pisa																							V				
Roma																									~		
Sienna																							V				
Turin	~	V	V	~	~	~	V	V	V	V	V	~	V		V		V				V	V	V				
Monza																											
Parma																								~			
Trieste																											

















CTB 17.2

CTB 19.2

Abstract

Brilliante

Clarity - GOLD

Elegance

Prairie

Reflections



# Beeston Stable

Vintage farmhouse or chic and contemporary, the style is as adjustable as the door itself.

Suited to both period and modern properties alike, the Beeston Stable Door allows you to bring the outside into your home.

#### ▶ Bring the outside in

"They're a great option for a side or rear door" says Selina. "The two independently operating doors bring the outdoors inside, increase the flow of natural light, help with air circulation during the warm summer months, and all the while keep your children and pets safely contained."



#### Make a feature A

Selina decorated her door with a wreath (they aren't just for Christmas you know!) Keep your door looking fresh all year round by replacing the door wreath with the changing seasons.

All of our standard, and many of our Italia Collection, door styles can be converted into a stable door.

#### **▼**Create a landing spot

Give your outdoor space or porch area a sense of comfort by placing a piece or two of weather-resistant furniture near the entry. A bistro set is an easy addition for any patio size, and a perfect spot to relax outdoors with a cup of coffee!



#### Selina Says

"It took a while for us to decide what colour to choose, but their design your own door application was fantastic, I'm so happy we went for Anthracite Grey."

Selina used our online door designer to create her dream door. Try it for yourself here:

http://doordesigner.solidor.co.uk/







## To create your perfect Solidor go online

www.doordesigner.solidor.co.uk





