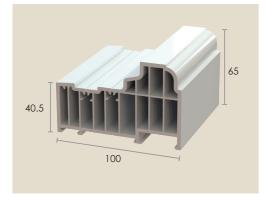
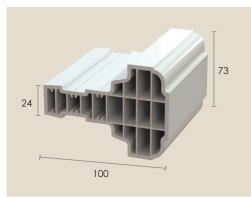
## **RESIDENCE COLLECTION - MAIN PROFILES & REINFORCEMENTS**

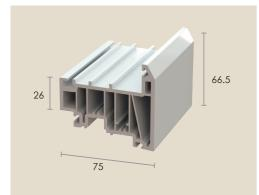
## **R002** Residence 9 Frame



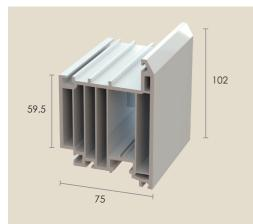
**R001** Residence 9 Transom/Mullion



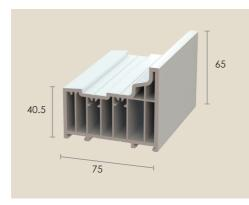
**R003** Flush Window Sash



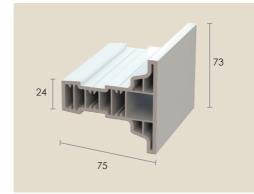
R003 FD Flush Door Sash



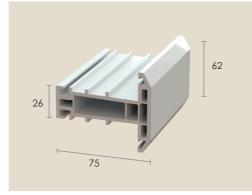
**R7002** Residence 7 Frame



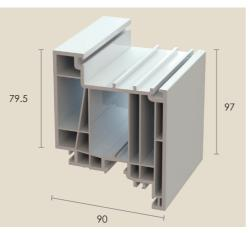
**R001 M** Residence 7 Transom/Mullion



ROO1 SM Sash Transom-Mullion



R003 OD Open In Door Sash



**R205** PVCu Reinforcing Use with frames

R208 PVCu Reinforcing Use with Mullions

R126 Steel Reinforcing

1.8mm Gauge


Use with R003



R102 Steel Reinforcing 1.5mm Gauge Use with R003 and frames



R210 PVCu Reinforcing Use with R001SM



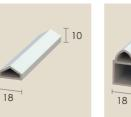
R202 Georgian Bar Use externally


with all sashes

R201












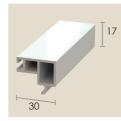
Use with R001M



1.5mm Gauge



R004 28mm Decorative Bead



R004SQ

R220 Aluminium Carrier





R124 Steel Reinforcing 1.5mm Gauge

R122 Steel Reinforcing Use with R003FD

**R101** Steel Reinforcing Screw Retention



**R125** Steel Reinforcing 1.8mm Gauge Use with R001SM

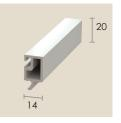


28mm Square Bead

R005 44mm Decorative Bead



R005SQ 44mm Square Bead



R221 Large Georgian Bar Use internally with all sashes



R222 Small Georgian Bar Use internally with all sashes (single bar only)



R223 Georgian Bar Use externally with all sashes

