

CASEMENT WINDOW HANDLES - VARIOUS

Inside:

- Alpha Standard Casement Window Handles
- Traditional Styled Casement Window Handles (Monkey Tail and Pear Drop)
- Reeded & Newbury Slimline Casement Window Handles
- Tilt & Turn Window Handles

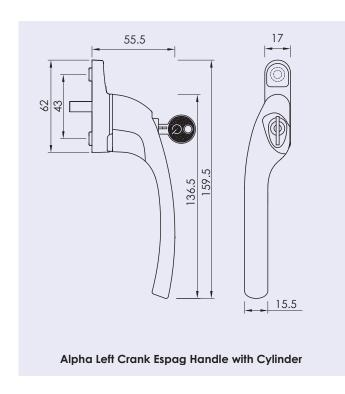


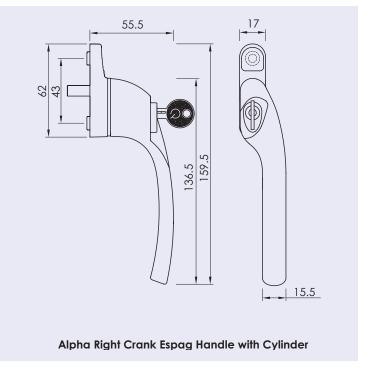
ALPHA CASEMENT WINDOW HANDLE

The Alpha casement window handle is a premium quality push to open handle, which complements the door furniture also available in the Alpha range.

- Sleek and stylish handle grip.
- 90° stop/click location washer
- Finishes available white, black, satin, polished chrome, PVD gold finishes.
- Colour co-ordinated screw cover caps







For further assistance, call 01702 613733




TRADITIONAL STYLED CASEMENT WINDOW HANDLES & STAYS

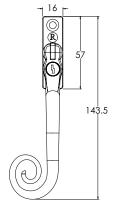
The Romatopola Collection features an authentic range of traditional and contemporary hardware.

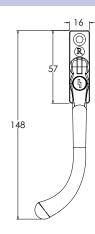






- Key locking with key retention for extra security
- Positive stop to prevent over-stressing
- Spindle lengths: 15mm or 40mm
- Available in nine classic colours:
 Black, White, Antique Bronze,
 Satin Chrome, Polished Chrome,
 Electro Gold, Bronze Red Tint, Pewter
 Patina, Graphite







- Two distinct styles
- 12" and 10" Stay options available
- Working and dummy pegs for greater flexibility
- Nine classic colours (as per above handles)

For further assistance, call 01702 613733

www.climatec-windows.co.uk



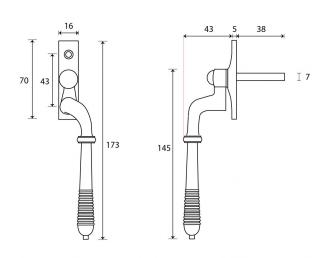
REEDED AND NEWBURY SLIMLINE CASEMENT WINDOW HANDLES

These slimline casement window handles are made from solid unlaquered brass or bronze which achieves a timeless elegance. The Reeded is narrow style window espag handle with stylish reeded end detail and the newbury handle is a simple subtle design that will suit any setting.

- These handles are handed LH and RH
- Fits on any type of window due to its slim fixing plate
- The handle is cranked away from the frame and window to allow ease of use
- Can be fitted to any modern espagnolette system and can be locked with a grub screw on the handle
- Handle Length 145mm
- 7mm x 40mm thick spindle
- Suitable for use internally or externally
- Available in Aged Brass, Polished Nickel, Polished Chrome or Aged Bronze finishes

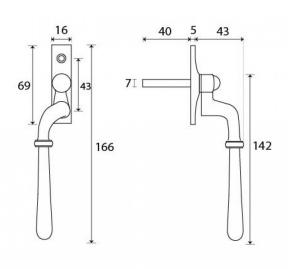


Reeded (pictured: Aged brass and Polished Nickel)





Newbury (pictured: Polished Chrome and Aged Bronze)



For further assistance, call 01702 613733

www.climatec-windows.co.uk

Climatec Windows & Doors

TILT & TURN WINDOW HANDLES

- Ultra modern handle design.
- Distinctive grip with radius edges to the backplate providing a softer style.
- Manufactured from high quality aluminium.
- For use with tilt and turn, and tilt before turn mechanisms.
- Choice of locking and non-locking options.
- 32mm length spindle.
- Available in white powder coated, chrome, anodised gold and silver finishes.

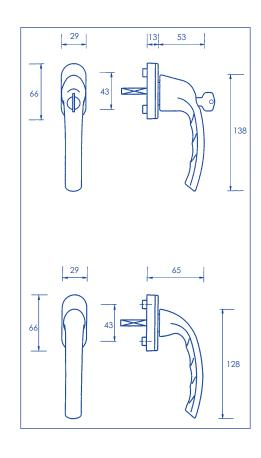


TECHNICAL INFORMATION

- Corrosion Resistance Meets the requirements of BS EN 1670:1988
- Operation Cycle Tested

MATERIAL SPECIFICATION

- Handle Grip and Back Plate Cast aluminium grip and cover plate
- Coatings Gold F3, Silver F1, White powder coated RAL9010-UV
- Cylinder Nickel Plated
- Spindle Mild steel, yellow passivated, 7mm square



For further assistance, call 01702 613733

www.climatec-windows.co.uk