

VERTICAL SLIDING WINDOW HANDLES & OPERATIONAL HARDWARE

Inside:

- Sash Handle Lift Top Sash
- Sash Lifts Bottom Sash
- Tilt Latch Operating Knobs
- Sash Rings

www.climatec-windows.co.uk

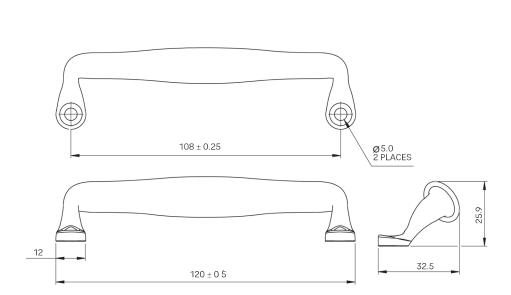


SASH HANDLE LIFTS - TOP SASH

Handles - Top Sash

- Sash handles provide easy opening and closing of sliding sash windows while having a low profile.
- Provides a positive grip to the sash for ease of operation.
- Chrome, Gold, Satin and White finishes available.
- Fitted to top of the top sash (inside) or bottom of the top sash (outside).









SASH LIFTS - BOTTOM SASH

Lifts - Bottom Sash

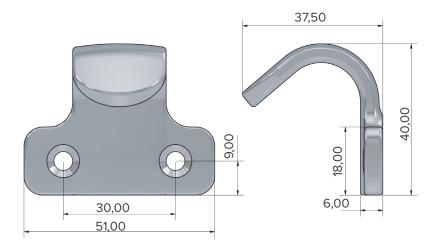
- Traditional Styling
- Die-cast zinc for consistent hole centres
- Chrome, Gold, Satin and White finishes available
- Fitted to bottom of bottom sash











For further assistance, call 01702 613733

www.climatec-windows.co.uk



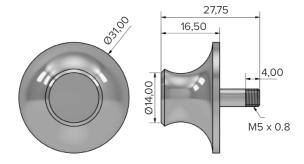
TILT LATCH OPERATING KNOBS

The tilt latch range further supports the vertical sliding window and provides positive engagement of tilting sliding sash windows.

Lower Sash - Contemporary



Available in Chrome, Gold, Satin and White finishes - fitted to the top of the bottom sash

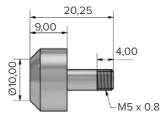


Top Sash



Available in Satin - fitted to the top of the top sash





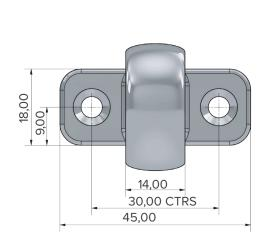


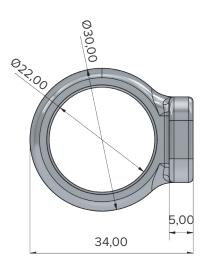
SASH RINGS

Sash Ring

- Traditional Styling
- High performance die cast for greater accuracy and consistency (superior to brass)
- Consistent hole centres (superior to brass)
- Located on top of top sash (when specified)
- Chrome, Gold, Satin and White finishes available







For further assistance, call 01702 613733

www.climatec-windows.co.uk