

STAINLESS STEEL PULL HANDLES

Inside:

- Stainless Steel Pull Handles
- Blu[™] Stainless Steel Pull Handles from Coastal Group

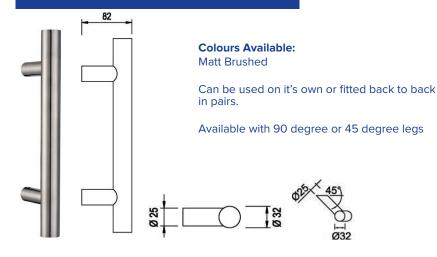
For further assistance, call 01702 613733

www.climatec-windows.co.uk

STAINLESS STEEL PULL HANDLES

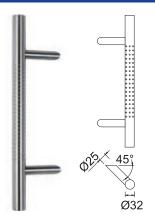


45° & 90° STAINLESS STEEL BAR PULL HANDLE



Overall Length	Fixing Centres:
330mm	210mm
400mm	300mm
500mm	300mm
600mm	400mm
800mm	560mm
1000mm	700mm
1200mm	900mm
1400mm	1000mm
1600mm	1200mm
1800mm	1300mm

45° DECORATIVE BAR PULL HANDLE



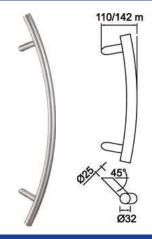
Colours Available:

Matt Brushed

Can be used on its own or fixed back to back as pairs

Overall Length Fixing Centres: 500mm 300mm

45° CURVED BAR PULL HANDLE



Colours Available:

Matt Brushed

Can be used on its own or fixed back to back as pairs

Overall LengthFixing Centres:400mm300mm800mm695mm

90° COASTLINE OVAL PROFILE - STRAIGHT



Colours Available:

Matt Brushed

45mm x 26mm oval profile

Can be used on is own or back to back in pairs

Overall Length	Fixing Centres
400mm	300mm
800mm	560mm
1200mm	900mm
1600mm	1200mm

90° COASTLINE OVAL PROFILE - ANGLED



Colours Available:

Matt Brushed

45mm x 26mm oval profile

Can be used on is own or back to back in pairs

 Overall Length
 Fixing Centres:

 400mm
 300mm

 800mm
 560mm

 1200mm
 900mm

 1600mm
 1200mm

For further assistance, call 01702 613733

www.climatec-windows.co.uk



BLU™ STAINLESS STEEL PULL HANDLES

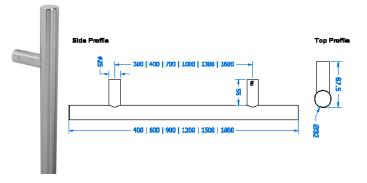
- Finest quality inline and offset T' bar pull handles
- Heavy duty 1.5mm stainless steel wall thickness for a superior feel & increased tensile strength
- Handle ends are CNC machined for a precision engineered consistent finish
- Part of a suited range of door & window hardware
- Designed with no middle stem to avoid conflicting with locking mechanism
- Manufactured from 316 Marine Grade Stainless Steel
- Ideal for use where corrosion levels are high, such as city or coastal environments and in acidic timber

Inline Round 'T' Bar Pull Handle - HAB2

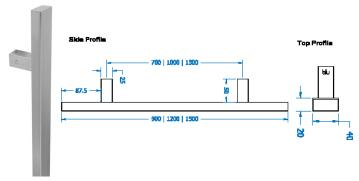
- Available in Satin Stainless Steel and Matt Black

Inline Rectangular 'T' Bar Pull Handle - HAB15

- Available in Satin Stainless Steel and Matt Black



Sizes: 400mm / 600mm / 900mm / 1200mm / 1500mm / 1800mm



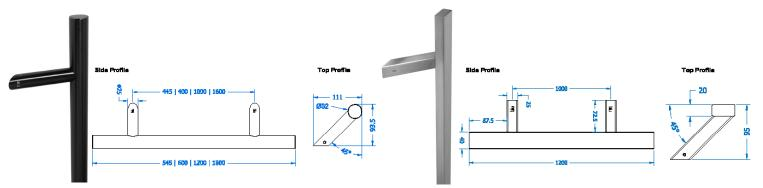
Sizes: 400mm / 900mm / 1200mm / 1500mm / 1800mm

Offset Round 'T' Bar Pull Handle - HAB6

- Available in Satin Stainless Steel and Matt Black

Offset Rectangular 'T' Bar Pull Handle - HAB7

- Available in Polished Stainless Steel and Matt Black



Sizes: 400mm / 600mm / 900mm / 1200mm / 1500mm / 1800mm

Size: 1200mm

For further assistance, call 01702 613733

www.climatec-windows.co.uk